## Australian Ethical Diversified Shares Fund

Fund Profile - 31 October 2024



Australian Ethical is one of Australia's leading ethical fund managers. By investing responsibly in well-managed ethical companies, we deliver competitive financial performance to our clients and positive change to society and the environment. Since our inception in 1986, our Ethical Charter has guided all investment decisions and underpinned our business practices. Every year 10 per cent of our profits\* are distributed to charitable organisations and social impact initiatives through The Australian Ethical Foundation.

### Investment objective

To provide long-term growth through investment in listed companies on Australian and international stock exchanges that meet our Ethical Criteria. The Fund aims to track the blended index, before taking into account fees and expenses over a 7 year period.

#### **Price information**

Pricing frequency:	Daily
Buy/Sell spread:	0.05%/0.05%

Fund facts	
Fund size:	\$14.43m
Benchmark:	Australian Ethical Diversified Shares Composite
Asset class:	Equity
Inception date:	03/11/1997
Minimum investment timeframe:	7 Years
Risk level:	High

## Identifiers

ISIN code:	AU60AUG00044
APIR code:	AUG0004AL

#### **Distributions**

Frequency:	2
Dates:	30/06, 31/12

### Fees

rees	
Management costs - PDS:	1.39%
Minimum initial	\$1,000
investment:	\$500 with a Regular investor plan

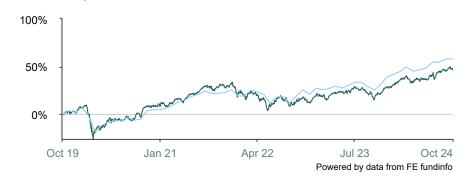
Additional 0.00% transactional and operational costs:

A full explanation of all the fees and costs that you may be charged for investing in the Fund is provided in the Fund's Product Disclosure Statements available from our website australianethical.com.au

### Investment strategy

The opportunity to invest in a diversified share portfolio of Australian and international companies on the basis of their social, environmental and financial credentials. Generally, all Australian investments will have a market capitalisation greater than the 200th ranked stock listed on the ASX. The Fund has a low level of turnover and aims to be fully invested at all times.

## Cumulative performance (as at 31/10/2024)



- Australian Ethical Diversified Shares
- Benchmark

### Performance (as at 31/10/2024)

	1m	3m	6m	1y	Зу	5у	10y	Since inception (ann.)
Fund	0.1%	1.9%	8.5%	26.5%	4.7%	7.9%	8.4%	8.3%
Benchmark	0.0%	2.1%	8.9%	26.1%	9.0%	9.6%	9.5%	8.5%

## Calendar Performance (as at end 2023)

	CY2023	CY2022	CY2021	CY2020	CY2019
Fund	14.6%	-14.4%	21.8%	7.1%	22.7%
Benchmark	15.1%	-3.9%	20.3%	2.7%	24.7%

Source: FE fundinfo.

Total returns are calculated using the sell (exit) price, net of management fees and gross of tax as if distributions of income have been reinvested at the actual distribution reinvestment price. The actual returns received by an investor will depend on the timing, buy and exit prices of individual transactions. Return of capital and the performance of your investment in the fund are not guaranteed. Past performance is not a reliable indicator of future performance. Figures showing a period of less than one year have not been adjusted to show an annual total return. Figures for periods of greater than one year are on a per annum compound basis. The current benchmark may not have been the benchmark over all periods shown in the above chart and tables. The calculation of the benchmark performance links the performance of previous benchmarks and the current benchmark over the relevant time periods.

<sup>\*(</sup>after tax, before bonus expense)

## Australian Ethical Diversified Shares Fund

Fund Profile - 31 October 2024

Australian Ethical	AS
-----------------------	----

# **Top 10**

COMMONWEALTH BANK OF AUSTRALIA	4.9%
WESTPAC BANKING CORPORATION ORD F/PD SHARES	2.6%
NATIONAL AUSTRALIA BANK	2.3%
MACQUARIE GROUP LTD	2.2%
CSL LIMITED	2.2%
GOODMAN GROUP	2.0%
WESFARMERS LIMITED ORD FULLY PAID SHARES	1.8%
TELSTRA GROUP LIMITED	1.7%
APPLE INC	1.4%
BRAMBLES LIMITED ORDINARY FULLY PAID	1.4%

## Ratings and awards

#### **RIAA Certification:**



## Why invest ethically?

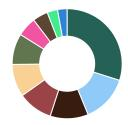
Portfolio diversification: Diversify your portfolio by investing in companies and sectors not well covered by other fund managers and brokers. Help build a better world: Invest in the new, low-carbon economy, fund medical and technology breakthroughs, efficient transport and more. Promote human rights: We strive to avoid any investment in companies involved in the poor treatment of asylum seekers or the exploitation of workers through poor working conditions.

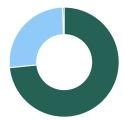
#### Sector allocation

Financials	29.9%
Information Technology	13.9%
Industrials	11.2%
Health Care	10.2%
Real Estate	9.6%
Communication Services	9.1%
Consumer Discretionary	5.7%
Materials	4.5%
Consumer Staples	3.1%
Other	2.8%

#### Asset allocation

Australian & NZ Shares	73.4%
International Shares	26.2%
Cash	0.4%





## Need Help?

Contact us Monday-Friday on:
T 1800 021 227
F 02 9252 1987
E investors@australianethical.com.au
W australianethical.com.au
Australian Ethical Investment Ltd
c/o Boardroom Pty Ltd
GPO Box 3993
Sydney NSW 2001

Australian Ethical Investment Ltd (ABN 47 003 188 930, AFSL 229949) is the Responsible Entity of the Australian Ethical managed funds. This information is of a general nature and is not intended to provide you with financial advice or take into account your personal objectives, financial situation or needs. Before acting on the information, consider its appropriateness to your circumstances and read the Financial Services Guide (FSG) and relevant product disclosure statement (PDS) and target market determination (TMD) available at www.australianethical.com.au/managedfunds/pds. You may wish to seek independent financial advice from a licensed financial adviser before making an investment decision. The performance of your investment in the Australian Ethical is not guaranteed; past performance is not a reliable indicator of future performance. The information contained in this document is believed to be accurate at the time of compilation.

Where MSCI data is used, data is the property of MSCI. No use or distribution without written consent. Data provided "as is" without any warranties. MSCI assumes no liability for or in connection with the data. For full MSCI and RIAA disclaimer, please see https://www.australianethical.com.au/sources/