# Australian Ethical Australian Shares Fund

Fund Profile - 31 October 2024

Australian Ethical is one of Australia's leading ethical fund managers. By investing responsibly in well-managed ethical companies, we deliver competitive financial performance to our clients and positive change to society and the environment. Since our inception in 1986, our Ethical Charter has guided all investment decisions and underpinned our business practices. Every year 10 per cent of our profits\* are distributed to charitable organisations and social impact initiatives through The Australian Ethical Foundation.

#### Investment objective

To provide long-term growth focusing on Australian companies that meet our Ethical Criteria. The Fund aims to significantly exceed the return of the blended index after taking into account management costs over a 7 year period.

#### **Price information**

Pricing frequency:	Daily
Buy/Sell spread:	0.15%/0.15%
Fund facts	
Fund size:	\$197.42m
Asset class:	Equity
Inception date:	19/09/1994
Minimum investment timeframe:	7 Years
Risk level:	Very high
Identifiers	
ISIN code:	AU60AUG00028
APIR code:	AUG0002AU
Distributions	
Frequency:	2
Dates:	30/06, 31/12
Fees	
Management costs - PDS:	1.69%
Minimum initial investment:	\$1,000 \$500 with a Regular investor plan
Additional transactional and operational costs:	0.03%

A full explanation of all the fees and costs that you may be charged for investing in the Fund is provided in the Fund's Product Disclosure Statements available from our website australianethical.com.au

\*(after tax, before bonus expense)

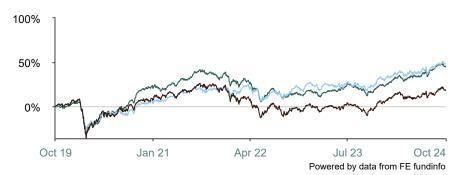
\*\*The Benchmark was the composite S&P/ASX Small Industrials Accumulation Index from inception until 12 August 2019 and is composite 65% of the S&P/ASX 100 Accumulation Index and 35% of the S&P/ASX Small Ordinaries Accumulation Index thereafter.

#### Investment strategy

The opportunity to invest in a diversified share portfolio of companies predominately listed on the ASX and selected on the basis of their social, environmental and financial credentials. The Fund utilises an active stock-picking management style with stocks generally selected for growth rather than income, with a bias towards smaller capitalisation stocks listed on the ASX. All stocks are chosen on the basis of relative value where we deem the risks are being adequately priced.

ustralian thical

#### Cumulative performance (as at 31/10/2024)



Australian Ethical Australian Shares

Composite Benchmark\*\*

■ S&P/ASX Small Indust.

#### Performance (as at 31/10/2024)

	1m	3m	6m	1y	Зу	5у	10y	Since inception (ann.)
Fund	-1.9%	3.1%	10.2%	28.4%	1.7%	7.7%	9.5%	9.8%
Composite Benchmark**	-1.3%	2.2%	8.3%	24.9%	7.6%	8.1%	8.9%	7.5%
S&P/ASX Small Indust.	-1.1%	1.1%	6.9%	31.1%	-1.2%	3.4%	6.6%	6.8%

## Calendar Performance (as at end 2023)

	CY2023	CY2022	CY2021	CY2020	CY2019
Fund	10.3%	-17.6%	14.2%	19.9%	27.0%
Composite Benchmark**	12.1%	-1.8%	17.5%	1.7%	22.5%
S&P/ASX Small Indust.	11.4%	-21.8%	13.7%	5.9%	24.5%

Source: FE fundinfo.

Total returns are calculated using the sell (exit) price, net of management fees and gross of tax as if distributions of income have been reinvested at the actual distribution reinvestment price. The actual returns received by an investor will depend on the timing, buy and exit prices of individual transactions. Return of capital and the performance of your investment in the fund are not guaranteed. Past performance is not a reliable indicator of future performance. Figures showing a period of less than one year have not been adjusted to show an annual total return. Figures for periods of greater than one year are on a per annum compound basis. The current benchmark may not have been the benchmark over all periods shown in the above chart and tables. The calculation of the benchmark performance links the performance of previous benchmarks and the current benchmark over the relevant time periods.

# Australian Ethical Australian Shares Fund

Fund Profile - 31 October 2024

## Top 10

NUIX LTD	4.2%
SUNCORP GROUP LIMITED	3.8%
WESTPAC BANKING CORPORATION ORD F/PD SHARES	3.7%
INSURANCE AUSTRALIA GROUP LTD	3.4%
NATIONAL AUSTRALIA BANK	3.3%
CONTACT ENERGY LTD	3.2%
BENDIGO AND ADELAIDE BANK LIMITED	3.1%
BANK OF QUEENSLAND LIMITED	2.7%
QUBE HOLDINGS LTD	2.7%
PEXA GROUP LTD	2.5%

## **Ratings and awards**

#### **RIAA Certification:**



## Why invest ethically?

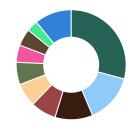
Portfolio diversification: Diversify your portfolio by investing in companies and sectors not well covered by other fund managers and brokers. Help build a better world: Invest in the new, lowcarbon economy, fund medical and technology breakthroughs, efficient transport and more. Promote human rights: We strive to avoid any investment in companies involved in the poor treatment of asylum seekers or the exploitation of workers through poor working conditions.

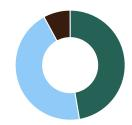
## Sector allocation

Financials	29.2%
Health Care	14.5%
Information Technology	11.1%
Utilities	7.5%
Real Estate	6.9%
Industrials	6.6%
Communication Services	5.1%
Materials	5.0%
Consumer Discretionary	3.3%
Other	10.9%

## Asset allocation

Australian & NZ Small Cap	47.3%
Australian & NZ Large Cap	44.8%
Cash	7.9%





## Need Help?

Contact us Monday-Friday on: T 1800 021 227 F 02 9252 1987 E investors@australianethical.com.au W australianethical.com.au Australian Ethical Investment Ltd c/o Boardroom Pty Ltd GPO Box 3993 Sydney NSW 2001



AS